

Permit Application to install a swimming Pool

Foruse by Principal Authority							
Permit Number:				Date Received:			
Address:				Roll Number			
Project Information							
Municipal Address:							
Unit Number:		Lot/Con:			Postal Code:		
Municipality:					Plan Number:		
Estimated Project Value:				Area of work:			
Are there any overhead	wires on s	ite: 🗌 Yes	□ No)			
If yes, please indicate proximity from pool to wires :							
Swimming Pool Details							
☐ In-Ground Pool	Dimensions						
	-	x	x		Round pool:	φ	
☐ On-Ground Pool	Dimensio	ns		Learning			
		x	x		Round pool:	φ	
☐ Above Ground Pool	Dimensio	ons		Apres			
		Х	X		Round pool:	ф	

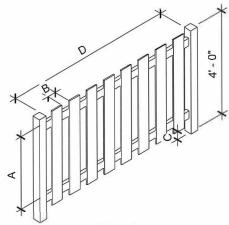
Please indicate fence style protecting pool, see the fence construction form in this application.

Applicant	oplicant					
Applicant is Owner or Authorized Agent of Owner (if selected, agent of authorization form is required)						
First Name:		Last Name:				
Corporation or Partnership:						
Address:						
Unit No:	Lot/Con:		Postal Code:			
Province:		Municipality:				
Telephone Number:		Cell Number:				
Email Address:						
Owner						
First name:		Last Name:				
Corporation or Partnership:						
Address:						
Unit No:	Lot/Con:		Postal Code:			
Province:		Municipality:				
Telephone Number:		Cell Number:				
Email Address:						

Swimming Pool Installer						
First Name:		Last Name:				
Corporation or Partnership:						
Address:						
Unit No:	Lot/Con:		Postal code:			
Province:		Municipality:				
Telephone Number:		Cell number:				
Email:						
Declaration of Applicant						
I acknowledge that the information contained in this application along with supporting documentation is true to the best of my knowledge and that if the owner is a corporation or partnership, I have the authority to bind the corporation or partnership.						
Date:		Signature:				
Personal information contained in this form is collected under the authority of subsection 8(1.1) of the Building Code Act, 1992, and will be used in the administration and enforcement of the Building Code Act, 1992. Questions about the collection of personal information may be addressed to the Chief Building Official of the City of Port Colborne.						

Fence construction

Boards on one side

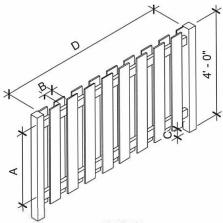


- 4" spacing between boards (B), if rail spacing is < 3'-0" (A) 2" spacing between boards (B), if rail spacing is > 3'-0" (A)
- 4" spacing from grade to board (C) if grade is concrete
- (D) is max of 8'-0"

Wrought Iron Fence

- 4" spacing between pickets (B), if rail spacing is < 3'-0" (A) 2" spacing between pickets (B), if rail spacing is > 3'-0" (A)
- 4" spacing from grade to picket (C) if grade is concrete
- (D) is max of 8'-0"

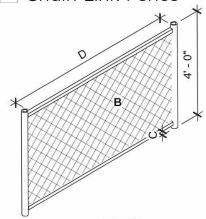
Boards on two sides



NOTES

- 4" spacing between boards (B), if rail spacing is < 3'-0" (A) 2" spacing between boards (B), if rail spacing is > 3'-0" (A)
- 4" spacing from grade to board (C) if grade is concrete
- (D) is max of 8'-0"

Chain Link Fence



- 50mm (2") spacing (B), if rail spacing is < 3'-0" (A) 38mm (1.5") spacing (B), if rail spacing is > 3'-0" (A)
- 4" spacing from grade to picket (C) if grade is concrete
- (D) is max of 8'-0"



By-law 5510/107/10

City of Port Colborne

Fence Types

www.portcolborne.ca